भूमका और नरिणायक वचार" हाँदी में

GEN Z WELLBEING INDEX 2025









FOUNDED IN 2011, YEAR13 IS A GEN Z PUBLISHER AND ED-TECH WHOSE PURPOSE IS TO SUPPORT YOUNG PEOPLE TO LIVE HAPPIER, HEALTHIER AND MORE FULFILLED LIVES, AND WHOSE MISSION IS TO UPGRADE THE SCHOOL-TO-WORK TRANSITION.

Year13 connects with 3.5 million young people each month and all Year13 content is created by an in-house team of Gen Z creators. Year13 also owns Career Tools, Australia's largest school to work transition platform, with over 1200+ subscribing schools.



SCAPE AUSTRALIA HAS A VISION TO BE THE EARTH'S BEST LIVING COMPANY WITH A PURPOSE TO CREATE BETTER LIVING EXPERIENCES FOR PEOPLE AND THE PLANET.

Their ambition is to be the world leader in residential community design where people feel proud to live.

As Australia's largest owner and operator of purpose-built student accommodation (PBSA), Scape currently serves over 19,000 residents across 39 locations nationwide.



GEN Z WELLBEING INDEX 2025



IN COLLABORATION WITH

scape



CONTENTS

- **02** Methodology
- **06** Introduction
- 10 Mental health
- 36 Exercise
- 50 Sleep
- 58 Diet
- **72** Final Thoughts



Methodology

One national survey of Australian youth & Scape residents conducted by Yearl3 and Scape in May 2025.

Total responses = 3197 Australian youth = 2021 Scape residents = 1176

This survey formed the basis of this research paper and was designed to gather comprehensive information about the wellbeing of youth in Australia. One national sample of youth was surveyed as well as a national sample of Scape residents to compare their state of wellbeing. All respondents for this survey were aged 18–24 and have finished high school. This survey was conducted online and respondents were sourced via email and social media. Youth quotes featured throughout this report were sourced from extended response questions included in the survey, some of which have been edited for clarity and brevity.

A total of 2000 survey responses provides a large enough sample size to draw valid conclusions that represent Australia's youth population. With a sample size of at least n=2021 we can be 95% confident that the metrics are within +3/-3% of the result had we surveyed all 2,900,000 Australian youth aged 18 to 24.

In addition to descriptive statistics for each survey question the analysis includes statistically significant differences across the following variables/groups: year on year differences between 2024 and 2025. Any relevant and significant differences amongst these variables and groups compared to the average have been highlighted.

See the next page for combined demographics of these surveys



GENDER BREAKDOWN

47% 48% 47% 48%

Male

Female

4% 2%

Non-binary/ non-conforming

1% 2%

1% 0%

Prefer not to say

Other





भूमिका

ऑस्ट्रेलियाई युवाओं पर दबाव बढ़ता जा रहा है। ऐसा दिन-प्रतिदिन के जीवन के ख़र्चों के कारण नहं है, जैसा कि शायद आपने सोचा हो, बल्कि स्थानीय स्तर से 🖹 कर वैश्विक स्तर के पैमाने तक के वर्तमान मुद्दों के कारण है, जो कई तरह से युवाओं के नियंत्रण से बिलकुश्व परे हं।

जलवायु परिवर्तन, भौगोलिक-राजनैतिक तनाव, और आधिफ़िशियल इंध्रेलिजंस का फैश्राव, युवाओं को इनसे संबंधित तेज़ी से बढ़ती चिताओं का सामना अब सदियं से चली आ रही समस्याओं के साथ-साथ करना पड़ रहा है, जैसे कि अपने भविष्य के बारे मं सोचना, थकान, लगातार अत्यधिक परिश्रम के कारण उकता जाना।

छे किन नई कंप छं भी दिखाई दे रही हैं। मानसिक स्वास्थ्य की दर लगभग स्थिर ही रही है, युवा छ रेग और अधिक संख्या मं शुगलं को अपना रहे हं, अपने खाछी समय मं सृजनात्मक चीज़ं कर रहे हैं, और उनके जीवन में अधिक उमंग है और वे अपने जीवन के प्रयोजन को समझते हैं। हाछा क्कि युवा छ रेग पिछछे वषकों मुक़ाबले खेळों और व्यायाम मं कम भाग छे रहे हैं, उनके वेपिंग और मदिरापान की दर मं भी बहुत बड़ी कमी हुई है।

Gen Z Wellbeing Index 2025, इस इंडेक्स के तीसरे वषत्मं, 18 से 24 वषत्के देश भर के 2,000 से अधिक ऑस्ट्रेलियाई युवाओं के मानसिक स्वास्थ्य, व्यायाम, नींद और आहार के बारे मं किए गए एक सर्वेक्षण के आष्टार पर उनकी तंदुरुस्ती की स्थिति पर समुचित जानकारी प्रदान करता है।

यह रिपोष्ट्वरYear13 द्वारा विद्याथियों के आवास प्रदाता Scape के सहयोग से बनाई गई है और Scape के विद्याथियों के आवास स्थलं मं रह रहे उसी उम्र के युवा ष्रोगों के एक जैसे घटकं पर आ ष्रारित है, इसमं सिडनी, मेल्बनृत्विब्रस्बेन, और एडिलेड की सम्पिष्यिं मं रह रहे 1,000 से अधिक ष्रोगं को सर्वेक्षण में शामिल किया गया था। एक सकारात्मक तथ्य यह है कि Scape के आवासं मं रहने वाष्टं की तंदुरुस्ती का स्तर युवा ष्रोगों के राष्ट्रीय औसत से बेहतर पाया गया है। उनका मानसिक स्वास्थ्य अत्यधिक बेहतर है, साथ ही उनकी नींद और सामाजिक जीवन मं भी बेहतरी आई है।

उनकी दिन-प्रतिदिन की तंदुरुस्ती के सूचक यह दर्शांते हं कि Scape जैसे संरचनात्मक, समुदाय पर कंष्ठित आवास के वातावरण मं रहने वाष्ट्रों के लिए जीवन के इतने निमातणस्मक चरण में स्थिरता, सामाजिक संबंध और अधिक स्वतंत्रता की भावना होने से एक संरक्षणात्मक प्रभाव पड सकता है।

2023 में Gen Z Wellbeing Index के आरंभ होने के बाद Scape ने कई तरह की लक्षित पहलं और शारीरिक और भावनात्मक तंदुरुस्ती पर ज़ोर देने के कार्यक्रमं की शुरुआत की है, जिससे उसके कर्मचारियं और निवासियं, दोनं को ही 🛭 १८ हुआ है। इनमं आवश्यकतानुरुप प्रशिक्षण की शुरुआत शामिल है, जैसे कि Headspace के साथ साझेदारी मं नवंबर 2024 से आरंभ किए गए 'Supportive Conversations' जैसे प्रशिक्षण, और Mental Health First Aid, जिसका उद्देश्य मानसिक स्वास्थ्य के बारे मं निवासियं की साक्षरता को बढ़ाना और जिन्हें इसकी आवश्यकता है, उनके लिए सहायता उपा ब्या करवाना था।

इस वचनबद्धता को आगे बढ़ाने के लिए Scape ने Scape Safe Hub की शुरुआत भी की है, जो सुरक्षा के पारंपरिक तरीकं से आगे बढ़ कर एक समाविष्ट हल प्रदान करता है। इसके अ🛭 ावा, Scape ने Headspace के साथ अपनी भागीदारी को और मज़बूत किया है जिससे उसके निवासियं को Gen Z की सोने संबंधी विशिष्ट चुनौतियं का सामना करने के लिए विशिष्ट डिजिटल सामग्री प्रदान की जा सके, जिससे स्वस्थ तरीके से सोने की आदतं को बढावा मिले, और उनकी कु⊠ भावनात्मक तंदुरुस्ती मं वृद्धि हो। इसमं Spotify के ज़रिए Gen Z के लिए एक प्रायोजित सोने की प्लेलिस्ट शामिल है, क्योंकि युवा 🛭 ोगं का बहुत सा समय उसी मं व्यतीत होता है। Scape के निवासियंको पोषक आहार पर कंष्रित कार्यक्रमों और शारीरिक और भावनात्मक स्वास्थ्य, दोनों के बारे मं शैक्षिक जानकारी लगातार प्रदान की जाती है।

2025 में ऑस्ट्रेलियाई युवाओं और Scape के निवासियं की तंदुरुस्ती के बारे में अधिक गहन जानकारी के लिए आगे पढ़ं, इसमें 2024 के मुक़ाबले मं उनकी आदतं और चिताओं में हुए मुख्य परिवतन शामिल हं, जिनके द्वारा विश्व के युवाओं की दिनचयात मं एक वषत्के मुक़ाबले, उसके अगले वषत्तक हुए परिवतनं की छवि देखने मं सहायता मिलती है।







Mental health

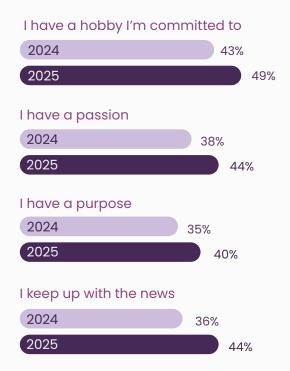
Between 2024 and 2025 young people in Australia showed a marked shift in both internal resilience and external concern. More are reporting a strong sense of purpose, passion, and engagement in hobbies, as well as higher levels of interest in current affairs, suggesting a growing drive for direction, meaning, and awareness. Alongside this, there has been a significant increase in concern for societal and global issues such as Artificial Intelligence, climate change, political division, and inequality, with young people appearing more socially conscious yet emotionally impacted. Mental health conditions such as OCD have risen, and more youth now report education, unemployment, and politics as major wellbeing stressors. To cope with the stressors of life more are turning to activities which involve screens as well as others which don't, showing that technology's continued advance into their lives is occurring simultaneously with young people seeking respite in more traditional ways. While cost of living stress has slightly eased and figuring out their future remains the most widespread problem for young people, the overall picture reveals youth are responding to rising external pressures with a mix of concern, self-reflection and new strategies.

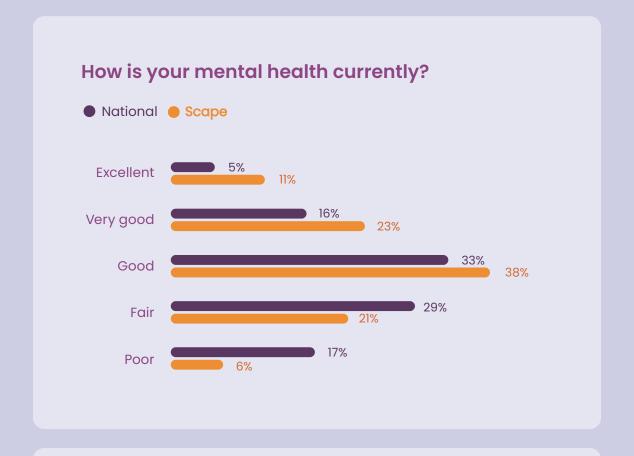
Key wellbeing indicators Which of the following applies to you? (Tick all that apply) NationalScape 55% I connect enough with family 60% I drink 55% enough water 54% I connect enough 53% with friends 57% I have a hobby 49% I'm committed to I have a passion 44% I'm committed to I keep up with 44% the news I have a 40% purpose 42% I eat enough 40% healthy food 41% I am physically 37% active enough 36% I spend enough 32% time outdoors 34% I get enough sleep 37% I do volunteer/ charity work None of the above 3%

Which of the following applies to you?

A lot more young people report having a hobby, passion and sense of purpose compared to last year, helping to give them direction in life and enjoyment when not working or studying. The rise in young people keeping up with the news could reflect increasing concerns about what is in the news, with young people feeling compelled to stay up to date.

National





Insight:

Scape residents are significantly more likely to report excellent mental health (11% vs 5%) and less likely to report poor mental health (6% vs 17%) compared to the national average.



How confident are you in your physical appearance currently?

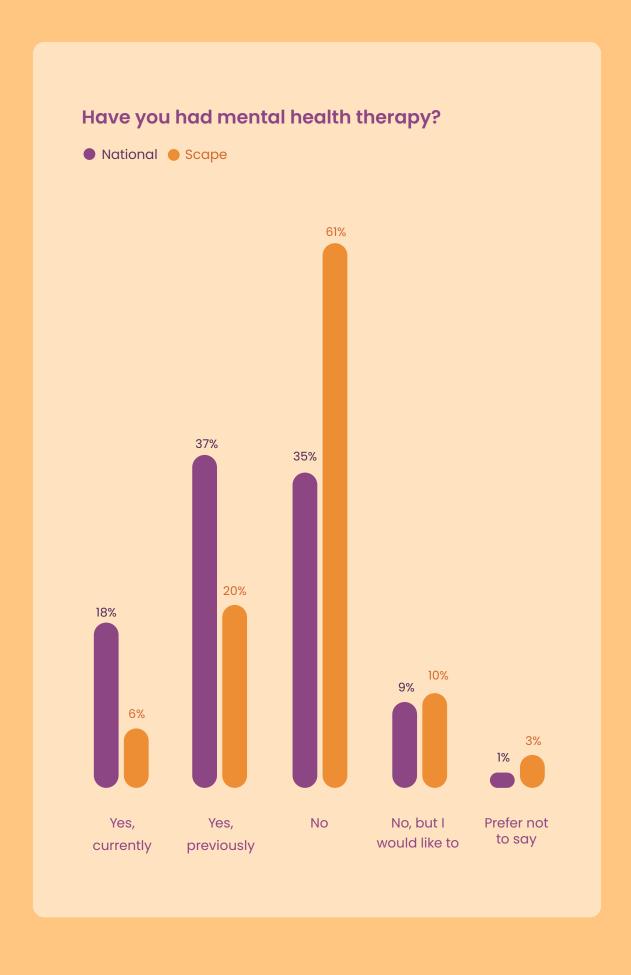
NationalScape



Besides physical appearance, how confident are you in yourself generally?

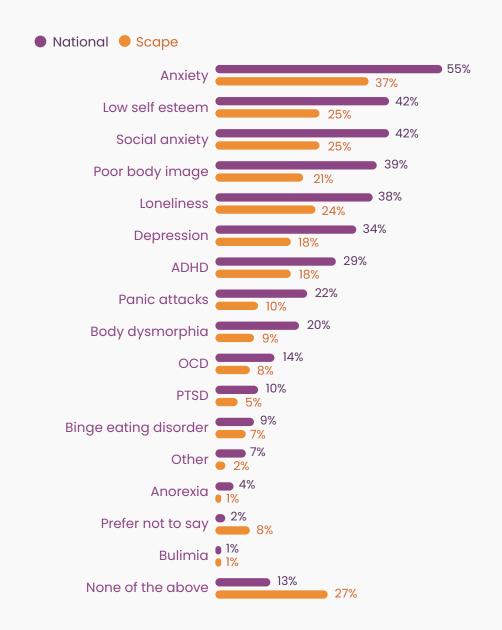
National Scape







Which of the following do you experience in your life currently? (Tick all that apply)



Insight:

Scape residents have significantly lower rates of self-reported mental health struggles compared to the national average, including anxiety (37% vs 55%), depression (18% vs 34%), social anxiety (25% vs 42%), low self-esteem (25% vs 42%), poor body image (21% vs 39%) and loneliness (24% vs 38%).



Which of the following do you experience in your life currently?

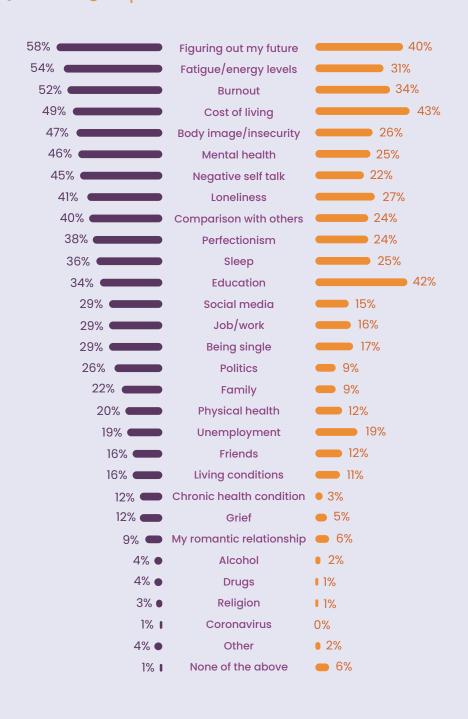
In 2025 general mental health indicators among Australian youth have remained stable compared to last year. Reports of Obsessive Compulsive Disorder (OCD) however have risen significantly, potentially due to increasing stress, digital over-engagement or heightened awareness of it as an issue. Often connected to anxiety and perfectionism, the rise in OCD could reflect growing internalised pressure among young people to maintain control in uncertain times.

National

OCD 2024 10%

What is negatively impacting your wellbeing currently? (Tick all that apply)

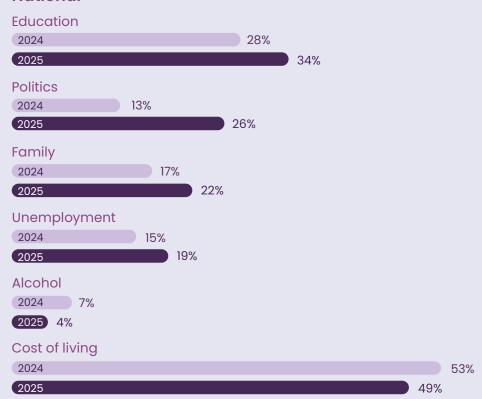
NationalScape



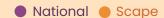
What is negatively impacting your wellbeing currently?

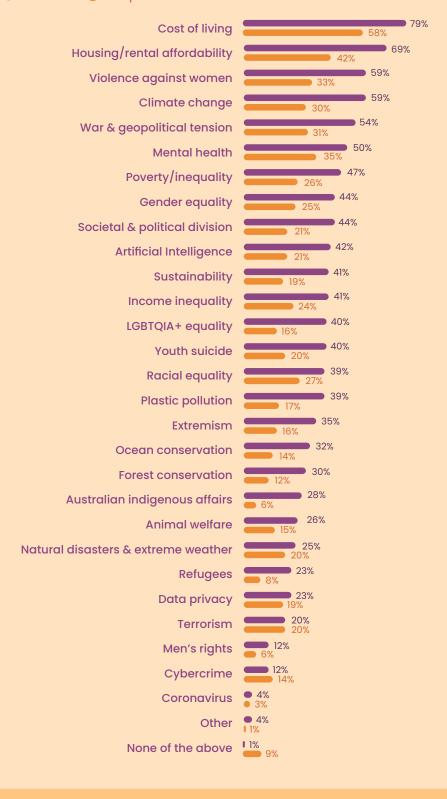
The wellbeing impacts of education, politics, family and unemployment have risen significantly between 2024 and 2025 while cost of living concerns have started easing. In particular, politics doubled in prevalence as a wellbeing stressor while the rise in education-related stress may stem from concerns about job prospects after graduation. More young people are also reporting being negatively impacted by being unemployed, reflecting changes in the job market over the previous 12 months.

National



Which global or societal issues concern you most even if they don't affect you personally? (Tick all that apply)





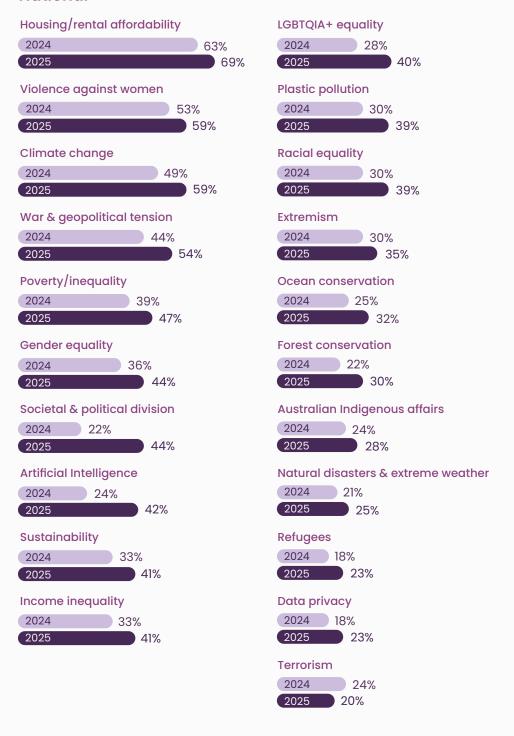


One of the most profound shifts in the 2025 results is the dramatic rise in concern for local and global issues. Concern about societal and political division has doubled (22% to 44%) among young people while it nearly doubled for Artificial intelligence (24% to 42%) as well. Large rises have also been seen for climate change, war & geopolitical tension, violence against women and equality. Overall, housing and rental affordability continues to be the top issue on young people's minds. These increases suggest that Australian youth are becoming increasingly socially conscious but also emotionally burdened by large-scale problems. The political climate, changing technology and economic stress may also be amplifying this awareness along with feelings of helplessness or urgency.



Which global or societal issues concern you most? (Tick all that apply)

National



What helps you destress and relax? (Tick all that apply)

NationalScape

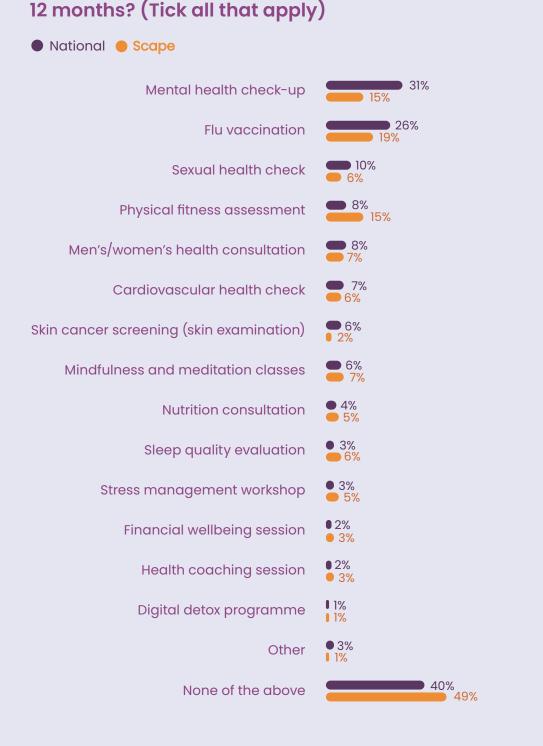
| Listening to music | 70% | 62% | Writing | 18% | 11% |
|--|-----|-----|---|-----|-----|
| Movies/shows/videos (Netflix, YouTube etc.) | 68% | 59% | Handicraft (Pottery, embroidery, sewing, quilting etc.) | 17% | 9% |
| Bath/shower | 50% | 39% | Healthy food | 16% | 19% |
| Gaming | 47% | 37% | Dancing | 16% | 11% |
| Exercise | 40% | 37% | Playing an instrument | 16% | 11% |
| Outdoors/nature/ beach | 39% | 32% | Watching sport | 16% | 16% |
| Books | 34% | 22% | Journaling | 16% | 10% |
| Memes | 32% | 23% | Therapy | 13% | 7% |
| Social media | 31% | 32% | Beauty regime | 11% | 10% |
| Art (Painting, sculpture, photography, drawing etc.) | 29% | 20% | Mindfulness | 11% | 9% |
| Junk food | 24% | 22% | Medication | 10% | 4% |
| Shopping | 23% | 32% | Drugs | 9% | 2% |
| Cooking | 22% | 28% | Religion | 8% | 8% |
| Cleaning | 22% | 22% | Meditation | 7% | 8% |
| Playing sport | 22% | 24% | Yoga | 6% | 6% |
| Alcohol | 19% | 10% | Other | 7% | 3% |
| | | | None of the above | 0% | 1% |
| | | | | | |

What helps you destress and relax?

More young people are turning to both screen-based and non-screen based coping mechanisms as the use of gaming, books, memes, journalling, handicraft and social media as ways to relax all increased year over year. These trends show that while technology continues to become more ingrained in young people's lives many are also finding ways to switch off outside of it.

National Gaming 39% 2024 2025 47% **Books** 2024 29% 2025 34% Memes 2024 27% 2025 32% Social media 2024 27% 2025 31% Handicraft 2024 12% 2025 17% Journalling 2024 12% 16% 2025

Which of the following have you had in the past 12 months? (Tick all that apply)



How is your social health currently? (Social health is the state of someone's friendships and social connections)

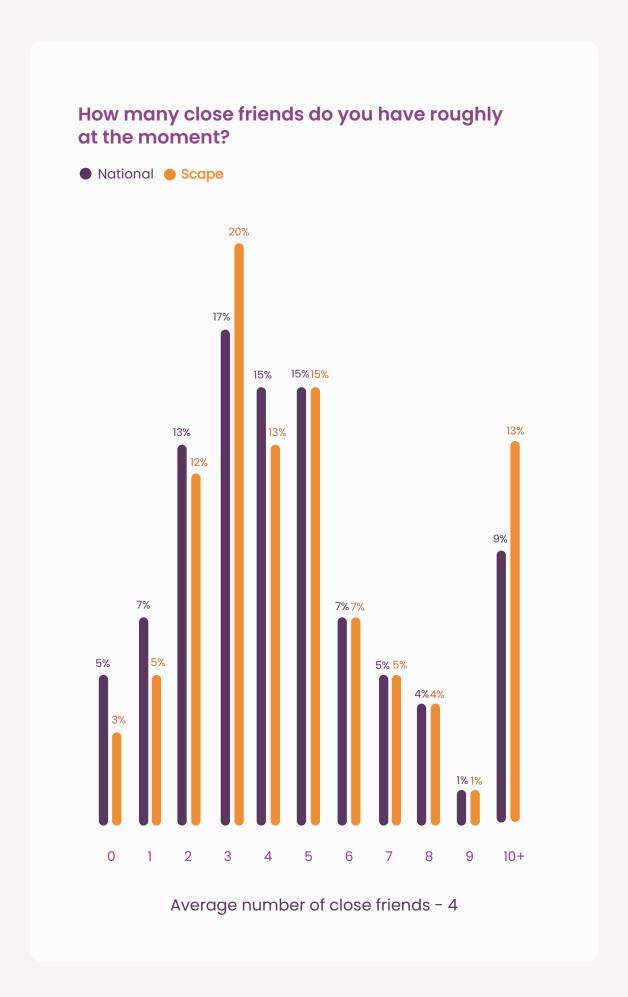
National Scape

Excellent Very good Good Fair Poor

 14%
 28%
 32%
 18%
 9%

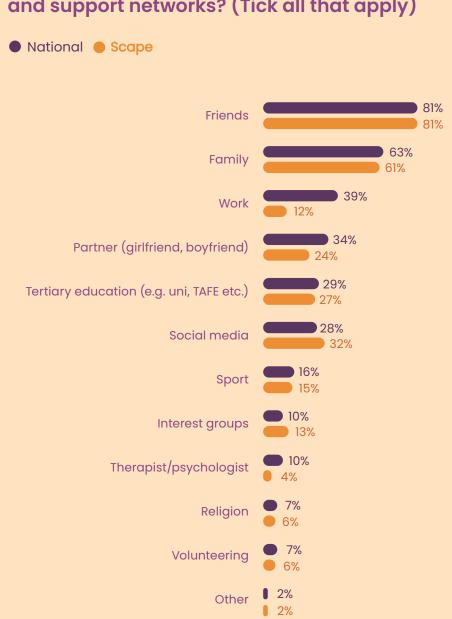
 16%
 29%
 35%
 15%
 4%

Are you currently struggling to make friends? National Scape NO 59% YES 41% YES 32%





Where do you have strong social connections and support networks? (Tick all that apply)



1 2%

1%

None of the above

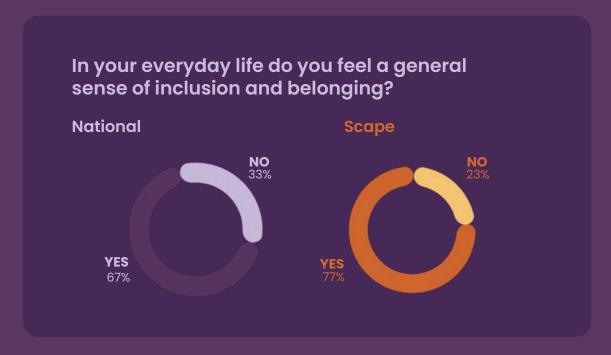
Where do you have strong social connections and support networks?

There have been subtle but meaningful shifts in young people's social fabric over the past year. Support from social media networks has risen while support from sporting circles has declined, perhaps reflecting a more digital and less physical social landscape for young people today.

National









Insight:

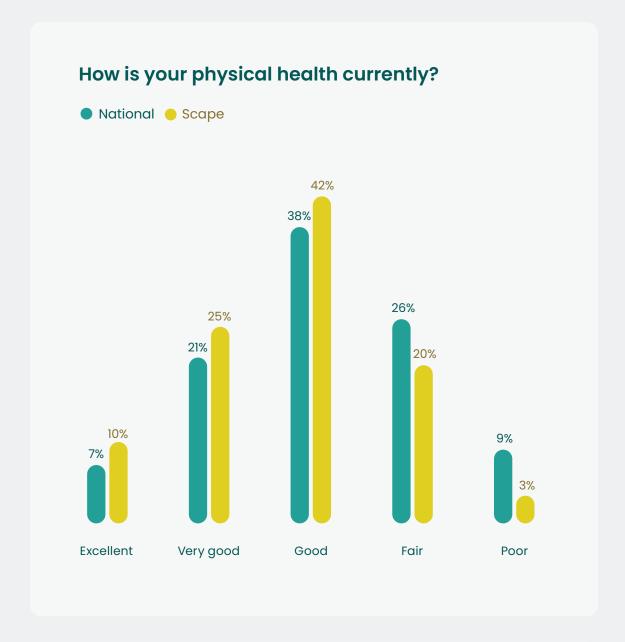
Scape residents are more likely to feel a sense of inclusion and belonging and that diversity is embraced and respected in their lives compared to the national average.





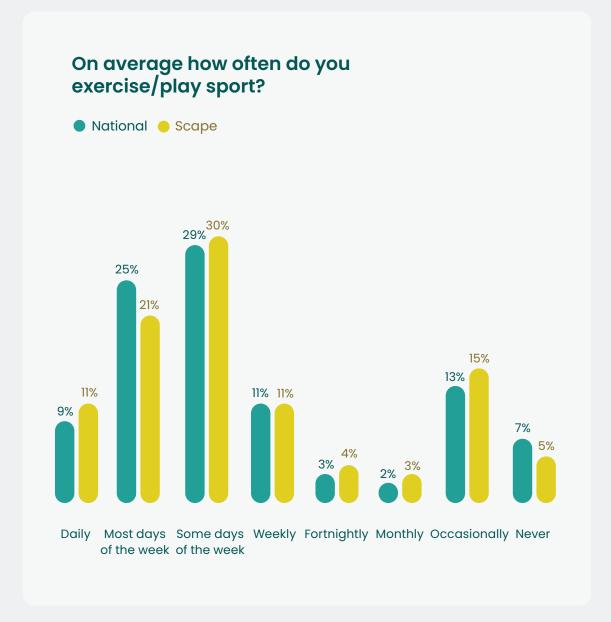
Exercise

Young Australians are exercising less frequently than last year while also moving away from gym and technology-based fitness habits. There has been a drop in young people who exercise daily as well as a fall in those who say they are in excellent physical health, indicating a potential decline of young people in peak physical shape. This coincides with the gym losing favour to exercising in the home and young people using fitness trackers less, revealing a potential shift towards less formal and less visible forms of physical activity. While fitness, mental health and appearance continue to be the main motivators for young people to get active, the declining preference for gyms and trackers could be due to growing fatigue with performance-driven fitness culture, financial barriers, or a preference for more flexibility and privacy.



National

Less young people report being in excellent physical health this year (7%) compared to last year (10%), indicating a significant decline in numbers of those in peak shape.



National

Last year 81% of young people in total said they exercised at least weekly, but this has dropped to 74% in 2025. At the high end of the athletic spectrum there was a notable drop in the amount of Australian youth who say they exercise daily (13% to 9%).

Which of the following exercises/sports do you do? (Tick all that apply)

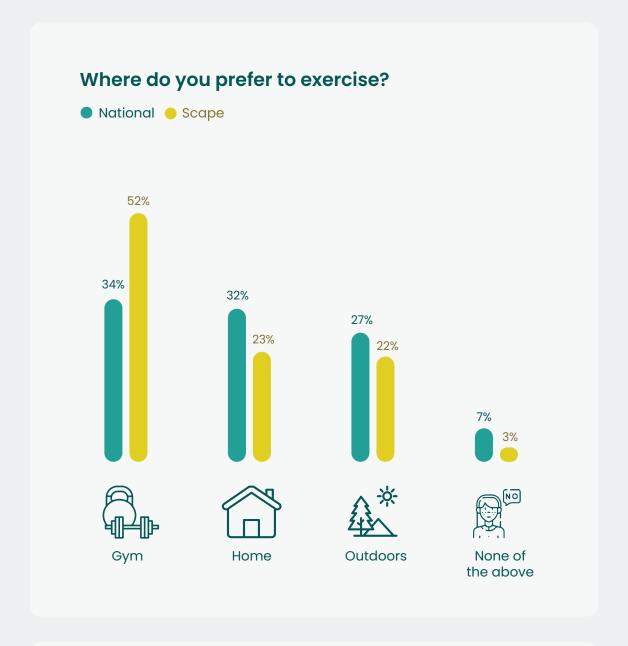


Which of the following exercises/sports do you do? (Tick all that apply)

| National | | Scape |
|----------|---------------------------|------------|
| 3% • | Australian Rules Football | 0% |
| 2% • | Surfing | 1 1% |
| 2% • | Golf | • 4% |
| 2% • | Skateboarding | 1% |
| 1% ı | Cricket | • 3% |
| 1% І | Athletics | • 3% |
| 1% і | Skiing | • 2% |
| 1% ı | Touch football | 1% |
| 1% ı | Crossfit | • 2% |
| 1% ı | Rugby League | 0% |
| 1% і | Outdoor rock climbing | 1% |
| 1% ı | Snowboarding | 1 1% |
| 1% і | Rowing | 1% |
| 0.5% | ВМХ | 0% |
| 0.5% | Squash | 1 1% |
| 0.5% | Canoeing/kayaking | 1 1% |
| 13% | Other | 9 % |
| 12% | None of the above | 9 % |
| | | |

What motivates you most to exercise/play sport? (Tick all that apply) NationalScape Fitness 56% 60% Mental health 52% 59% **Appearance** 49% 52% Confidence 47% 48% Muscular strength 39% 39% Weight loss 47% 34% Muscular endurance 29% 29% Heart health 30% 26% Mental endurance 24% 24% Socialising 20% 24% Flexibility 15% Dating 11% 9% Social media 10% 6% Spiritual connection Other 2% 4% None of the above 3%

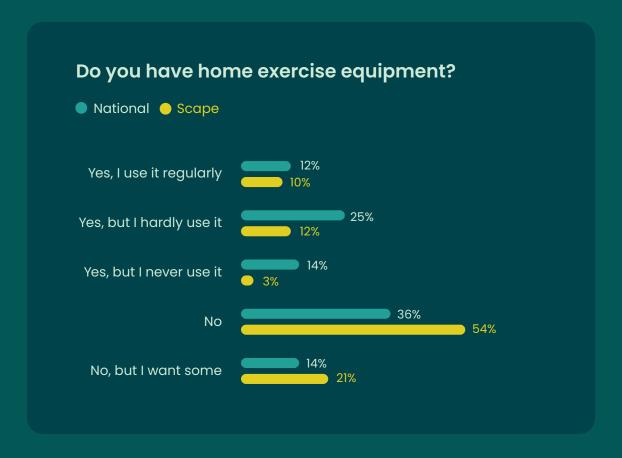


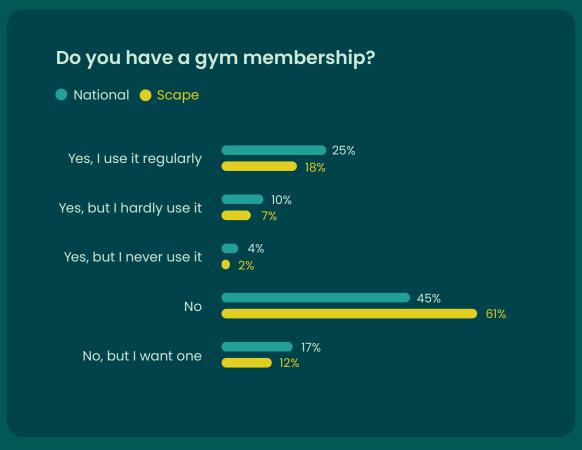


National

Gyms have seen a decline in popularity as the preferred place to exercise compared to last year (41% to 34%), with the increasing preference for exercising at home (27% to 32%) meaning it's now nearly equally favoured with the gym.



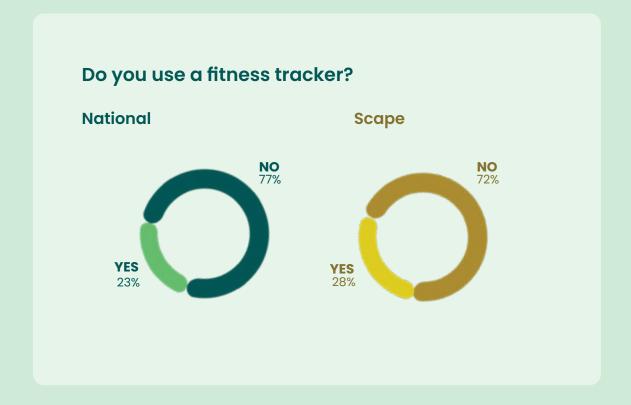




National

Last year 56% of young people said they did not have a gym membership, including those without one who would like one, compared to 62% this year. This could reflect young people's increasing preference to exercise at home rather than at a gym or financial pressures.

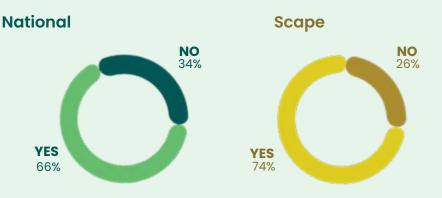




National

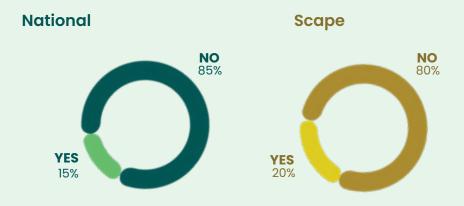
Fitness tracker usage has declined from 27% to 23% over the past year, indicating a growing disengagement from health self-monitoring tools.

Does using a fitness tracker motivate you to exercise more than you would without one?



*Only answered by fitness tracker users.

Do you compete with others over your fitness tracker results? (e.g. who takes the most steps, rides the furthest etc.)



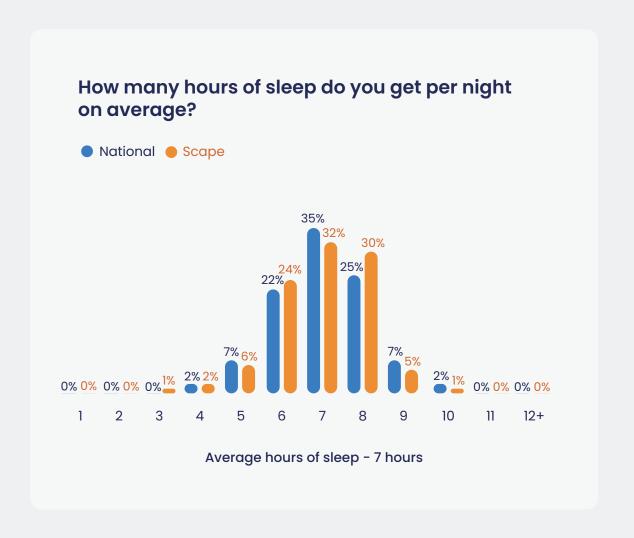
*Only answered by fitness tracker users.



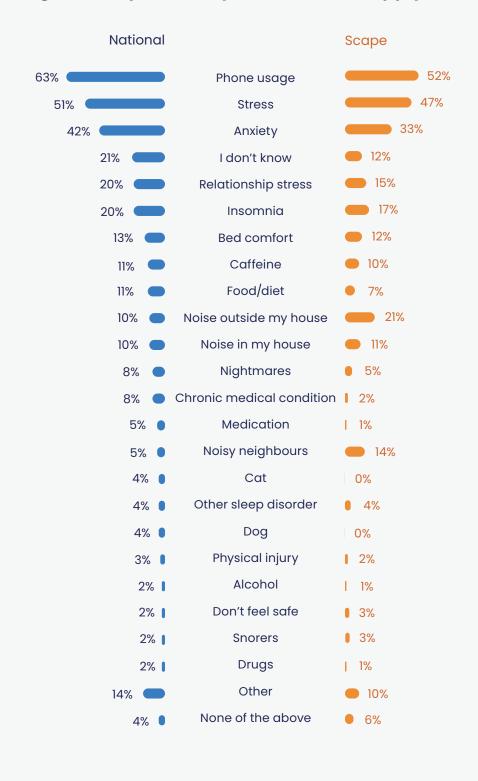
Sleep

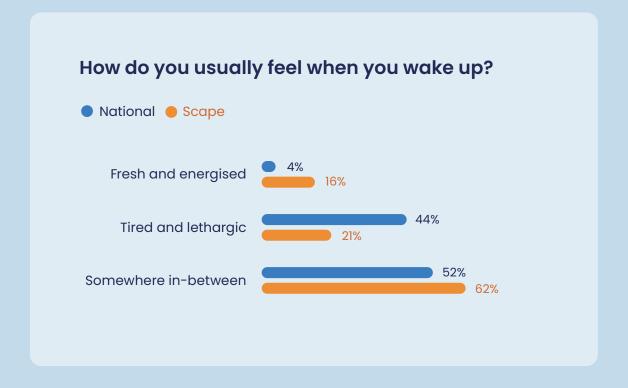
Sleep remains a critical wellbeing factor for young Australians with little year-on-year change in how long they sleep, when they prefer to get it and what's keeping them from having enough of it. Most young people still identify as night owls while sleep disruptors like phone use, stress and anxiety remain widespread. Despite phone usage being the most common factor stopping young people from getting a good night's sleep, rates of phone usage before bed haven't dropped showing it's a problem young people are aware of but are not in a hurry to change. Even though phones are often with young people in the bedroom at night the vast majority do not use a sleep tracker, which often come in the form of a phone app, meaning the self-monitoring of sleep is not widely seen as a way to improve it.





What is preventing you from getting a good night's sleep currently? (Tick all that apply)



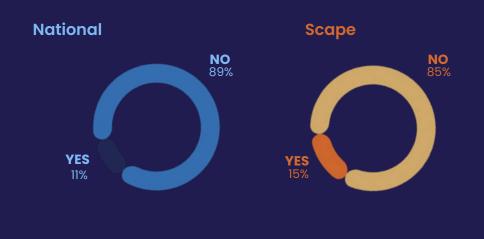



Insight:

Scape residents are significantly more likely to wake up feeling fresh and energised (16% vs 4%) and less likely to feel tired & lethargic (21% vs 44%) compared to the national average.

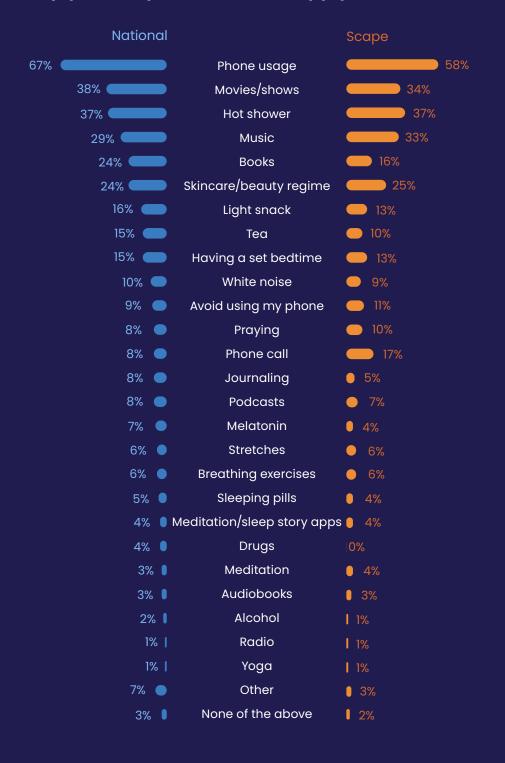








What is part of your nightly bedtime routine? (i.e. the activities you perform in the lead up to bed to help you sleep) (Tick all that apply)

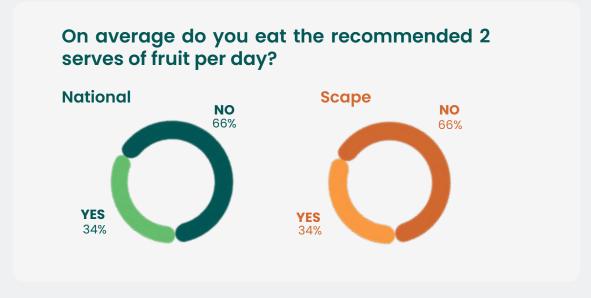




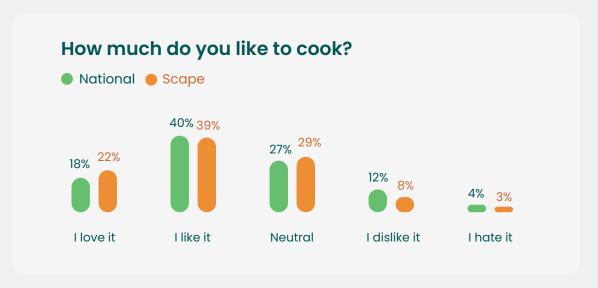
Diet

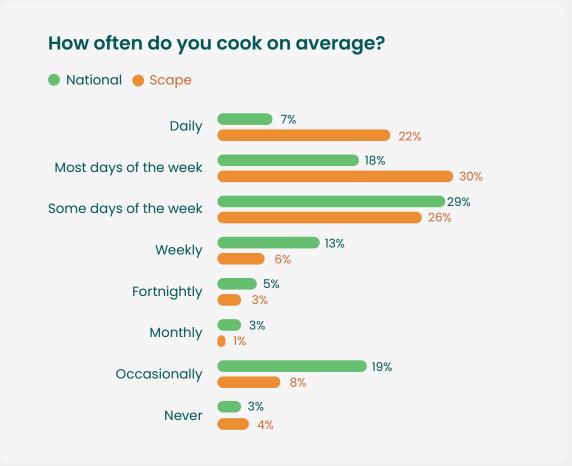
Most young Australians continue to describe their diet as being only somewhat healthy with no major changes occurring in their eating habits since last year. Most still fall short of fruit and vegetable intake guidelines while motivation, mood, time constraints and affordability remain major obstacles to healthier eating. Major change has occurred however in their drinking habits with a large upswing in the amount of young people who report they never consume alcohol, increasing from 13% last year to now numbering nearly one in four (22%) young people. Australian youth are also giving up vapes with daily vaping rates nearly halving from last year (10% to 6%) alongside a rise in those who never vape (74% to 80%). While healthy eating continues to be an area young people can improve on, it appears they have heeded the message of reducing their intake of toxic substances like vapes and alcohol.









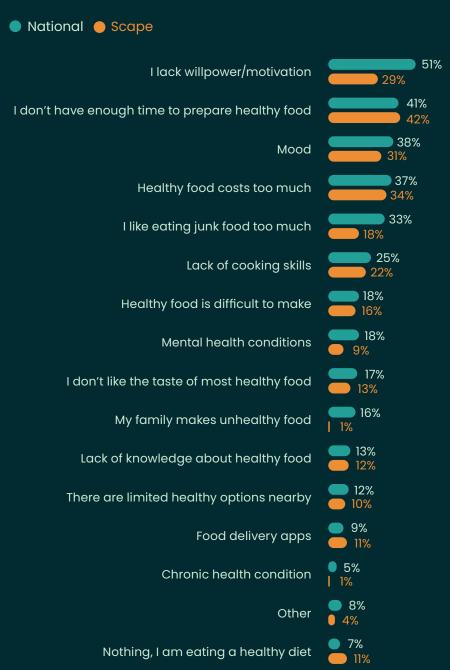


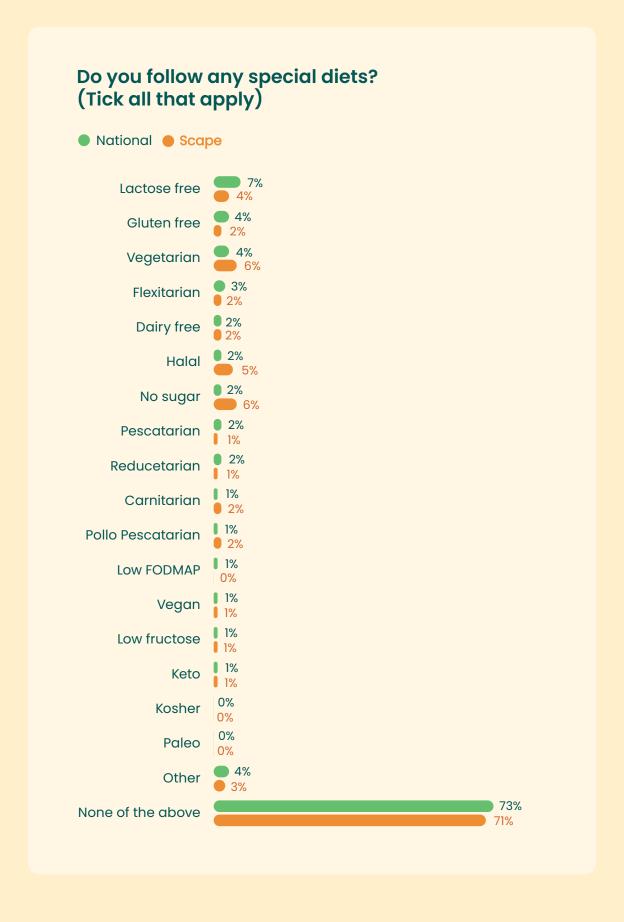
Insight:

Scape residents are significantly more likely to cook regularly compared to the national average.



What's negatively impacting your diet? (Tick all that apply)

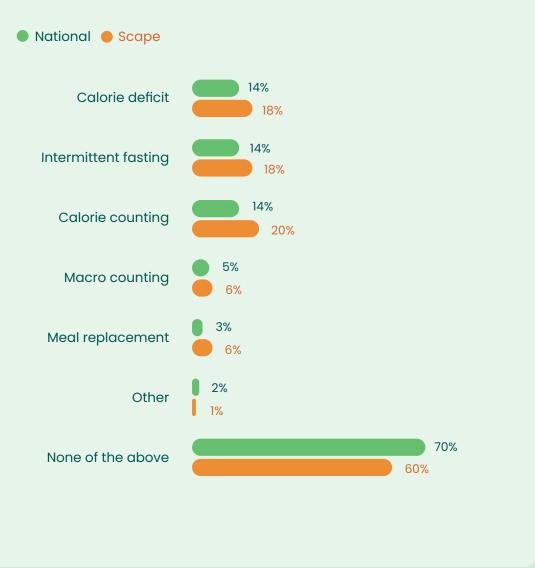




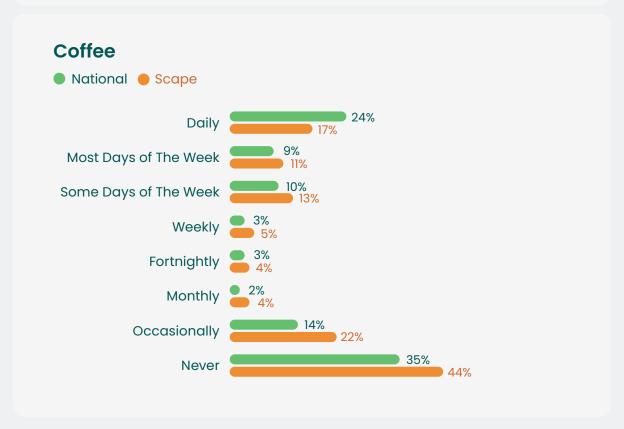


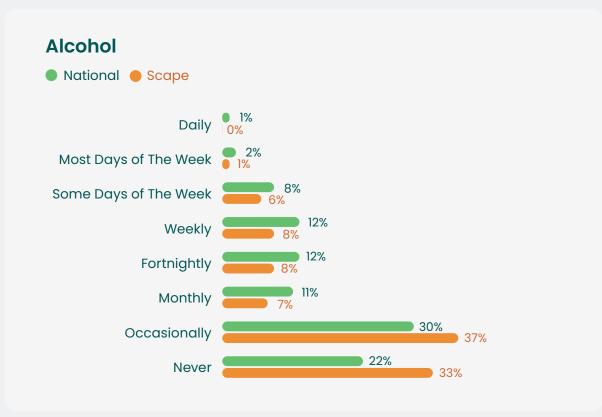


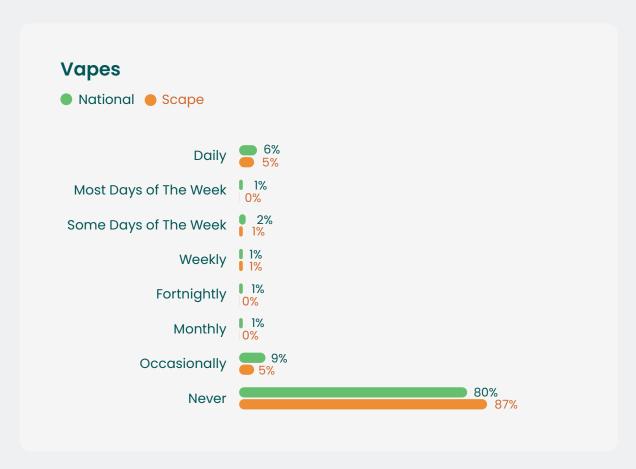
Which of the following do you do? (Tick all that apply)

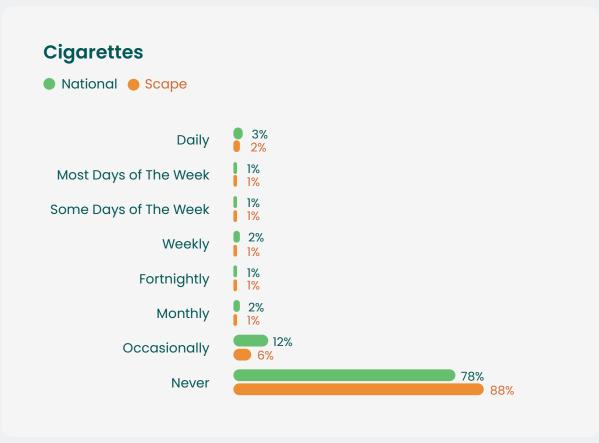


How often do you have the following?















निर्णायक विचार

बहुत से युवा 🛭 ोगों के मन मं यह चिता है कि वे तेज़ी से बद 🗸 रहे विश्व मं संतुष्ट न कैसे बनाए)

जैसा कि हमने इस रिपोष्ट्रतमं पाया है, 2024 मं पूछे गए उन्हीं प्रश्नों के उष्टों के मुक़ाबले अब अधिक युवा ष्रोग विभिन्न प्रकार के, समाज की संरचनात्मकता से संबंधित मुख्य मुद्दों के बारे चितित हं। यह बढ़ोतरियाष्ट्र इस वषत्के Gen Z Wellbeing Index 2025 मं देखे गए सबसे महत्त्वपूणत्परिवतनं मं से कुछ हं - यह इंडेक्स अब अपने तीसरे वषत्में ऑस्ट्रेलियाई युवाओं की तंदुरुस्ती को माप रहा है।

केवल एक वषसहले के Gen Z के युवाओं के मुक़ाबले मं आज के युवाओं मं समाज के बारे मं चिताओं मं इतनी वृद्धि को देखते हुए नीतियाष्ट्रानाने वाष्ट्रों, शिक्षकं और व्यवसायों के अगुआओं को इन मुद्दों के बारे मं सोचना होगा जिससे वे इन युवाओं को इन मुद्दों से जूझने मं सहायता करने के लिए सार्थक उपाय प्रदान कर सकं। इससे उन्हें उस भविष्य का निमाम्ना करने मं सहायता मिलेगी जिसके बारे मं वे इतने चितित हं।

पिछाचे वषत्के मुक़ाबले तंदुरुस्ती के घटकं मं इतने बड़े परिवततन, सरते हुए मुद्दों और आज के विश्व की सरंचना को गढ़ने वार्षे बलं की झलक भी प्रस्तुत करते हं। 2025 मं युवाओं के जीवन मं बढ़ते हुए तनाव के मुख्य कारणं में शिक्षा, राजनीति, बेरोजगारी और परिवारं संबंधी मुद्दे शामिल हं, और ये सभी, अधिकांश युवाओं के दिन-प्रतिदिन के जीवन के अत्यधिक महत्त्वपूणदक्षेत्र हं।

तंदुरुस्ती के कुछ मुख्य घटक वषतके दौरान एक समान ही रहे हं। युवा वयस्कों के लिए अपने भविष्य के बारे मं सोचना अभी भी उनके जीवन पर नकारात्मक प्रभाव डाष्ट्रने वाष्ट्र I सबसे बड़ा और सामूहिक कारक है – यह मुद्दा Year13 के कार्य का एक मुख्य हिस्सा है। इसी दौरान, जिन मुद्दों के बारे मं विस्तृत रूप से यह पीढ़ी सोचती है, उनमें दिन-प्रतिदिन के जीवन के ख़र्चें, आवास, और किराए पर आवास-स्थान ष्ट्रे ने के ख़र्चें उन्हें अत्यधिक उष्ट्रेजित करने वाष्ट्रे हं – यह मुद्दा Scape के कार्य मं सबसे अग्रणी है।

ष्ठे किन स्वास्थ्य से संबंधित Gen Z के वे क्षेत्र भी उभर कर आए हं जिनसे वे अनभिज्ञ हं। पिछ्छे 12 महीनं मं युवा ष्रोगं की अपने मानसिक और शारीरिक स्वास्थ्य संबंधी मुद्दों की जाष्ट्रा करवाने की दरं कम हैं, यानि युवा ष्रोगं को होने वाष्टे ख़तरं और उन से बचने के लिए वे क्या कर रहे हं, इनके बीच में तालमे⊠ नहं है, और इसी लिए स्वास्थ्य संबंधी साक्षरता और सेवाओं तक उनकी पहुँच मं बेहतरी की आवश्यकता है।

सकारात्मक तौर पर, एक वषत्पहले के मुक़ाबले, युवा 🛭 ोग और अधिक संख्या मं शुगलं को अपना रहे हं, और वे अपने जीवन के प्रयोजन को समझते हं। इलेक्ट्रोनिक खे🖂 खेष्ठन १, मज़ािकया मन-बहलाव और सोशल मीिडया एक तर ६, साथ ही साथ पुस्तकं, जर्नल और हथकरघे की चीज़ं दूसरी तर ६, इन सबका उपयोग थकान को दूर करने के लिए किया जा रहा है, जिससे पता चलता है कि युवा 🔻 ोगों के जीवन मं तकनीकी और पारंपरिक तरीकं का मिश्रण बढ़ रहा है।

विद्याथियों के आवास प्रदाता Scape ने फिर से यह सिद्ध कर दिया है कि वे अपने भवनं में ऑस्ट्रेलिया भर मं युवाओं के लिए सकारात्मक वातावरण प्रदान करते हं, वे सहायता, दिनचयातऔर सामाजिक संबंधं का एक सफ़ल मॉडल प्रदान करते हं, जिसका वे हर उस शहर में प्रयोग करते हं जहाष्ट्रवे कार्य करते हं। Scape ने अपनी इस उपा हिंधे से स्वयं को ऑस्ट्रेलियाई युवाओं को अपने युवा वयस्क का जीवन जीने के लिए आवास के लिए एक उत्कृष्ट स्थान के रूप में स्थापित कर लिया है।

Gen Z Wellbeing Index 2025 के ताज़ा परिणाम जागरूकता और परिवर्तन के एक खाब्वे, दोनं का ही काम करते हं। वे बेहतर स्वास्थ्य शिक्षा, रोगं से बचने के लिए देख-रेख तक पहुँच, रहने के विशिष्ट निवास-स्थानं मं वृद्धि की तुरंत आवश्यकता पर ज़ोर देते हं – विशेष रूप से एक ऐसी पीढ़ी के लिए जो बढ़ते हुए पेचीदापन और दबावं का सामना कर रही है।





